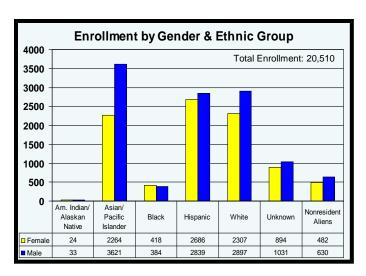
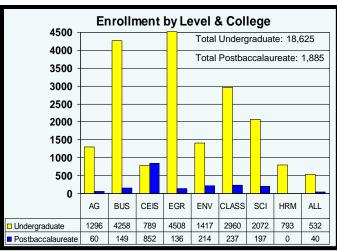
California State Polytechnic University, Pomona

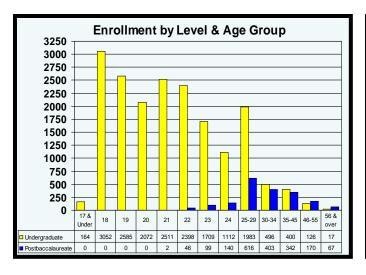
Fall 2006

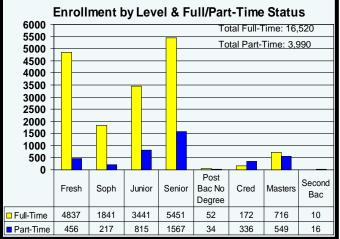
http://www.csupomona.edu/~irap

University Enrollments







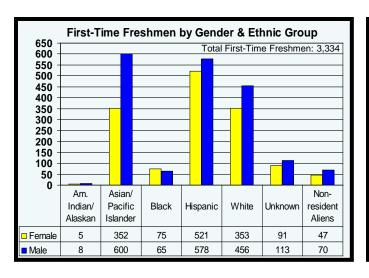


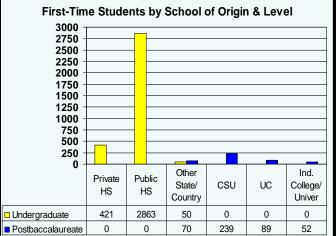
California State Polytechnic University, Pomona

Fall 2006

http://www.csupomona.edu/~irap

First-Time Student Characteristics





First-Time Freshmen Average GPA/SAT Profile

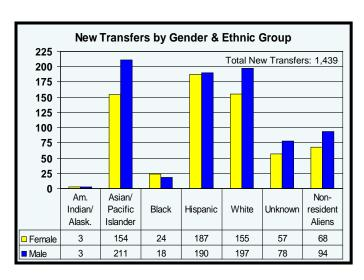
College	Number of Students	Avg. HS GPA	Avg. SAT
Agriculture	218	3.29	938
Business Administration	567	3.15	950
Collins School of Hospitality	125	3.26	1,002
Education and Integrative Studies	89	3.16	906
Engineering	895	3.30	1,035
Environmental Design	194	3.43	1,055
Letters, Arts & Social Sciences	436	3.14	939
Science	363	3.22	1,001
All University	447	3.1	958
Total	3334	3.22	984

California State Polytechnic University, Pomona

Fall 2006

http://www.csupomona.edu/~irap

New Transfer Characteristics



New Transfers by Type of Source Institution

Type of Source Institution	Number of Students	
CCC	1,269	
csu	41	
UC	25	
Independent College/University	45	
Other state/country	59	
Total	1,439	

New Transfers by College & Average Transfer Units Earned

College	Number of Students	Avg. Transfer Units Earned	Avg. Transfer GPA Earned
Agriculture	108	103	3.04
Business Administration	352	109	2.96
Collins School of Hospitality	62	102	2.97
Education and Integrative Studies	51	101	2.92
Engineering	341	115	2.98
Environmental Design	154	118	3.10
Letters, Arts & Social Sciences	223	102	2.94
Science	148	111	2.92
Total	1,439	110	2.98

California State Polytechnic University, Pomona

Fall 2006

http://www.csupomona.edu/~irap

Average Class Size by College & Level

College	Undergraduate	Graduate
Agriculture	15	2
All University	9	0
Business Administration	26	10
Collins School of Hospitality	18	0
Education and Integrative Studies	15	10
Engineering	20	5
Environmental Design	15	10
Letters, Arts & Social Sciences	26	5
Science	24	3
Overall University Average	22	7

California State Polytechnic University, Pomona

Fall 2006

http://www.csupomona.edu/~irap

Credential Type by Gender & Ethnic Group

		CA Single Subject	CA Multiple Subject	CA Service	CA Specialist
American Indian/ Alaskan Native	Female	0	1	0	0
	Male	0	0	0	1
Asian/ Pacific Islander	Female	16	18	2	19
	Male	16	2	0	5
Black	Female	3	5	4	9
	Male	4	1	2	3
Hispanic	Female	16	54	12	40
	Male	23	11	6	19
White	Female	27	42	8	38
	Male	36	10	7	21
Unknown	Female	8	15	1	20
	Male	8	4	5	7
Nonresident Aliens	Female	3	1	0	0
	Male	1	0	0	0
Total Female		73	136	27	126
Total Male		88	28	20	56
Overall Total		161	164	47	182