

How to Submit your Welcome Back Form

Eligible former Broncos may qualify to re-enroll at CPP if they:

- 1. Left in good standing
- 2. Are re-enrolling in the same major
- 3. Did not attend another college/university after CPP

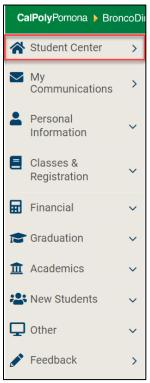
Follow these instructions to re-enroll:

Step 1

Log into MyCPP at my.cpp.edu

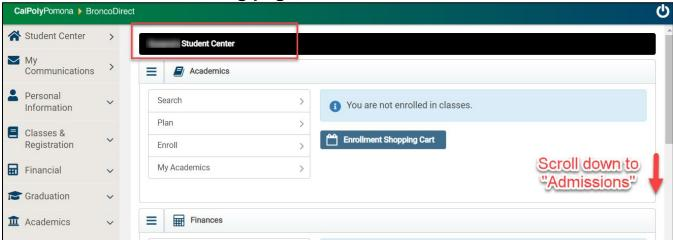
Step 2

Navigate to your Student Center

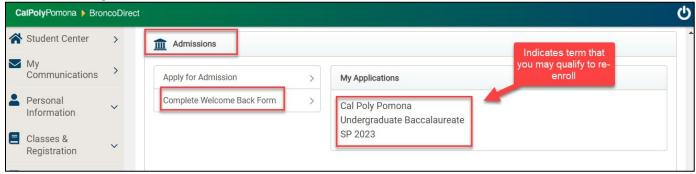


Step 3

On the Student Center landing page, scroll down to the "Admissions" section

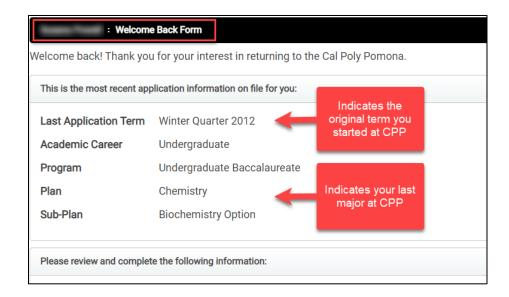


Select "Complete Welcome Back Form"



Step 4

The Welcome Back form will auto populate with the current information on record. Complete the questions honestly and thoroughly.



Select a term in which you want to return to CPP. Term options will be based on the terms that you may be eligible for.

Please review and complete the following information:			
*What term are you interested in returning?	Select	~	

Indicate if you have attended another school since CPP.

If **NO**, please proceed with Welcome Back Form.

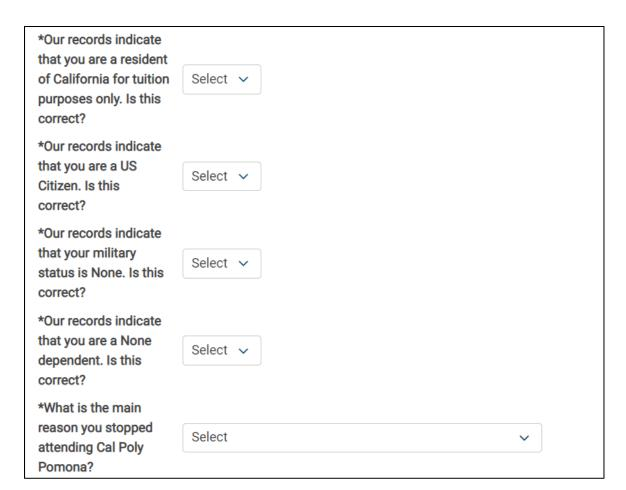
*Have you attended	
another institution since attending Cal Poly Pomona?	No V

If **YES**, do <u>not</u> complete this form.

You must submit a traditional admission application at www.calstate.edu/apply

*Have you attended another institution since attending Cal Poly Pomona?	Yes V
,	institutions after you left Cal Poly Pomona, do NOT complete this form. You MUST apply https://www.calstate.edu/apply

Answer the remaining questions. Questions provided are based on the current information on record.



Step 4

Submit Form.

I certify that my statements on this application are true and complete to the best of my knowledge. I acknowledge that eligibility to enroll in courses at Cal Poly Pomona is contingent upon resolving any outstanding holds. I understand that any misrepresentation of information may be cause for denial or cancellation of my re-enrollment.

