


How to Accept your Waitlist Offer Step 1

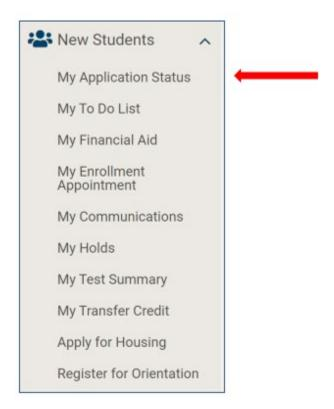
Log into MyCPP at my.cpp.edu

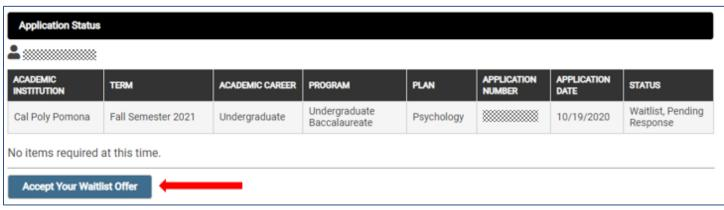
Step 2

Click on the waffle menu in the upper righthand corner, and click on the Student Center link

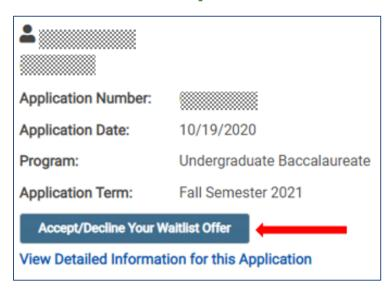


Step 3





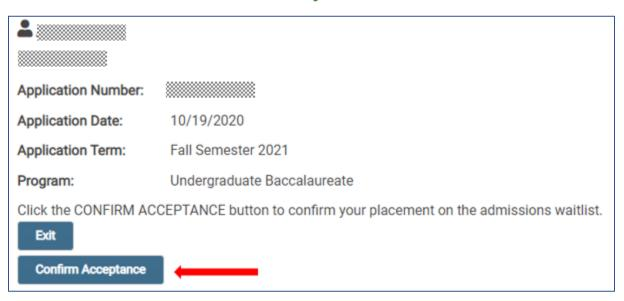
Step 4



Step 5



Step 6



Step 7(Confirmation)

.	
Application Number:	
Application Date:	10/19/2020
Application Term:	Fall Semester 2021
Program:	Undergraduate Baccalaureate
Thank you. Your acceptance of the waitlist offer has been recorded.	