

# Academic Senate Budget Committee Discussion

CPP Annual Budget FY 2023-24

November 22, 2023

#### **Presenters**

#### Soraya M. Coley, Ph.D.

President

#### S. Terri Gomez

Interim Provost & Vice President for Academic Affairs

#### **Ysabel Trinidad**

Vice President of Administration and Finance

#### **Carol Lee**

Assistant Vice President of Budget Planning & Analysis

# **Topics**

- Enrollment Trends
- FY23-24 CPP Budget Overview
- FY24-25 CSU Budget Overview

# I. Enrollment Trends

# National Enrollment Trends

Undergraduate enrollment increased by 2.1% in Fall 2023, marking the first post-pandemic growth across all institutions.

Community college attendance was up 4.4% and was responsible for about 60% of the overall gains in undergraduate attendance.

While overall undergraduate enrollment growth was up, freshmen attendance declined by 6.1% in public and 4% in private institutions.

A record number of CA freshmen admits, totaling 88,285 - a 3.5% YOY increase

Increased admission rates for community college transfers - from 75.7% to 77.5% YOY

Significant increase in the number of underrepresented students in its history, with a 4% growth

55% of California students at the university pay no tuition

19% decrease in out-of-state admissions

12.2% decline in international admission

**ECREASE** 

### UC Strategies to Grow and Diversify Students

CALIFORNIA, HIGHER EDUCATION

Data shows rise in underrepresented groups, in-state students in UC admissions



UC admits record number of California first-year students for fall 2023, led by Latinos



Los Angeles Times

- The UC admitted the largest class of California freshmen and historically underrepresented students in the system's history for the 2023-24 academic year.
- UC admitted 39,000 underrepresented students, making up 44% of admitted freshmen, the highest percentage ever.
- A total of 88,285 California residents, comprising 68% of the UC incoming freshman class.

https://www.diverseeducation.com/reports-data/article/15544357/uc-system-admits-most-underrepresented-minorities-ever https://www.latimes.com/california/story/2023-08-08/uc-admits-record-number-of-california-first-year-students-led-by-latinos

https://www.ucop.edu/institutional-research-academic-planning/ files/factsheets/2023/admission-table-1-1.pdf

**CalPoly**Pomona

#### California Community Colleges: AB 927

Where to get a low-cost bachelor's degree close to home and a job

lead: Community college



Promise Roberts, 58, an Antelope Valley College graduate, stands near a plane used for a class that is part of the college's bachelor's degree program in airframe manufacturing technology. (Genaro Molina / Los Angeles Times)

"Most of the other colleges in the region that offer baccalaureate programs in dental hygiene are private universities, where tuition can run more than \$120,000. Tuition for the bachelor's program at West Los Angeles costs about \$10,000."

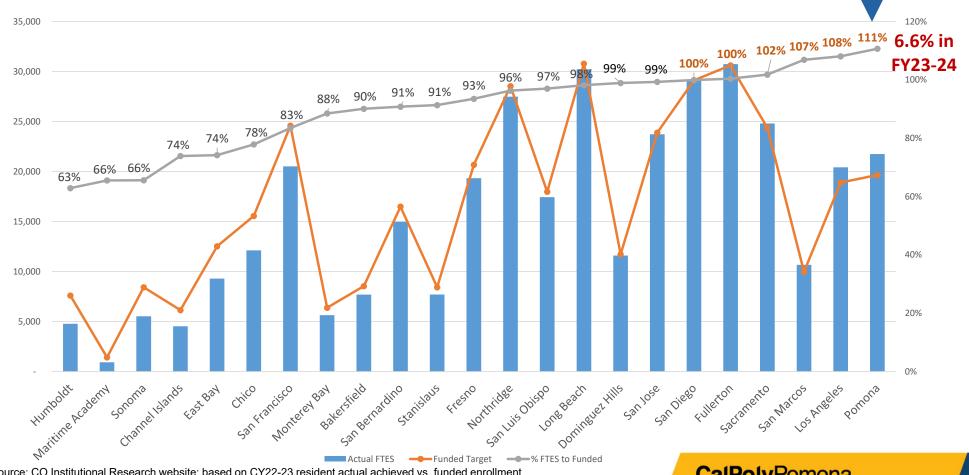
Nathan Evans, deputy vice chancellor of academic and Student affairs for the CSU, said the state must be mindful of not "creating situations that are inefficient or are waste of taxpayer money" by developing programs that resemble those already in place in other systems.

#### **CSU** Resident Enrollment

CPP: Over-Enrollment

= additional \$18M

Full-time Equivalent Students (FTES) to Funded Targets, CY22-23

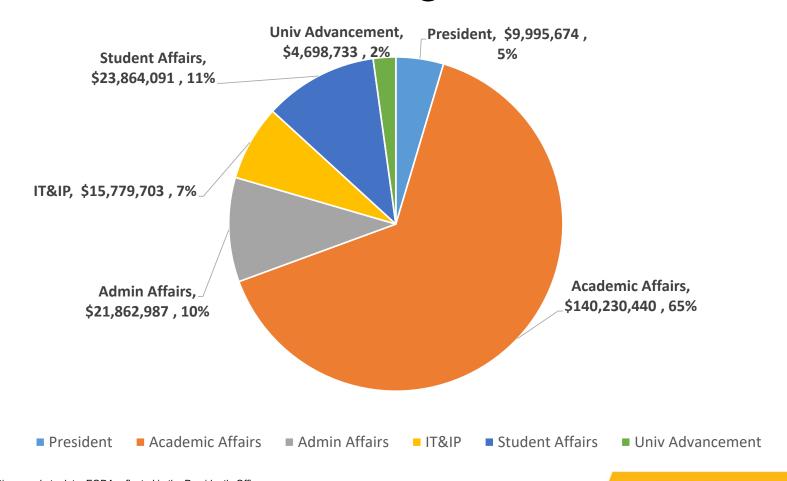


Data Source: CO Institutional Research website; based on CY22-23 resident actual achieved vs. funded enrollment <a href="https://www.calstate.edu/data-center/institutional-research-analyses/Pages/reports-and-analytics.aspx">https://www.calstate.edu/data-center/institutional-research-analyses/Pages/reports-and-analytics.aspx</a>

**CalPoly**Pomona

# II. FY 23-24 CPP Budget Overview

# FY 23-24 CPP Base Budget Distribution



#### FY 2023-24 New Base Budget Update

Sources	New Base
State General Fund - 447 FTES	\$ 3,701,000
State General Fund - Mand Costs	6,763,000
Net Tuition Decrease	(1,628,496)
Designated Program Funds	2,720,000
Total	\$ 11,555,504
Uses	
IRP Pool & Faculty Promotion	2,491,656
Benefits Cost Increases	5,846,000
Required Operational Expenses	917,000
Designated Program Funds	
Student Basic Needs	553,000
GI 2025	2,167,000
Total	\$ 11,974,656
Net Increase / (Decrease)	\$ (419,152)

Other pending items:

- Compensation (bargaining unit negotiations still pending for units 3, 6)
- Ombuds and Title IX program costs

<sup>\* 447</sup> FTES increase is dependent upon campus achieving the increased target

#### FY 2023-24 Base Budget Summary

Sources	
State Appropriation	\$ 209,589,000
Tuition Revenue	145,689,767
Fee Revenue	24,134,423
Total	\$ 379,413,190
Uses	
Salaries	\$ 197,197,526
Benefits	115,453,028
Operations Expense	20,635,007
Centrally Managed	17,807,509
University Level Financial Aid	40,040,909
Other Committed Resources	1,734,930
Total	\$ 392,868,909
Net Increase / (Decrease)	\$ (13,455,719)

State Appropriation does not include new 447 FTES for \$3,701,000.

Other pending items with budget impact:

- Compensation impact on the budget is unknown until the CFA and Teamsters negotiations are settled and the CO provides its allocation
- Redistribution of funded FTES
- Tuition increases starting in FY 24-25
- Salary increases and steps in future years

Use one-time fund to "float" as a short-term method to close the gap

"Float"

# 23-24 Base Budget Comparison

Sources		2021-22	2022-23	2023-24		Settled		2023-24	
	1	Prior Year	Prior Year	E	Budget Year	В	argaining*	Α	dj Budget
State Appropriation	\$	178,307,000	\$ 200,568,000	\$	209,589,000			\$ 2	209,589,000
Tuition Revenue		166,345,925	147,318,263		145,689,767			1	L45,689,767
Fee Revenue		22,316,167	22,004,251		24,134,423				24,134,423
Total	\$	366,969,092	\$ 369,890,514	\$	379,413,190	\$	-	\$ 3	379,413,190
Uses									
Salaries	\$	177,881,196	\$ 192,187,420	\$	197,197,526	\$	2,817,679	\$ 2	200,015,205
Benefits		93,200,829	97,630,422		115,453,028		1,084,100	1	116,537,128
Operations Expense		33,838,113	23,791,654		20,635,007				20,635,007
Centrally Managed		10,848,814	12,738,991		17,807,509				17,807,509
University Level Financial Aid		40,481,409	40,172,909		40,040,909				40,040,909
Other Committed Resources					1,734,930				1,734,930
Uncommitted Resources		10,718,731	3,369,118						-
Total	\$	366,969,092	\$ 369,890,514	\$	392,868,909	\$	3,901,779	\$ 3	396,770,688
Net Increase / (Decrease)	\$	-	\$	\$	(13,455,719)	\$	(3,901,779)	\$ (	(17,357,498)

# III. FY 24-25 CSU Budget Overview



#### **Multi-Year Tuition Proposal**

- A Board action at this meeting would put in place scheduled tuition rate increases for five years, beginning in fall 2024.
- Per the new tuition policy, an assessment is required on the effects of tuition and the Board will determine any rate changes for 29-30 and beyond.
- The annual rate increase would be 6% per year for all levels of education.
- The first increase would be \$342 for the academic year for full-time California undergraduate students.
- This tuition proposal will sunset at the end of 28-29.



## Tuition Policy: Guiding Principles

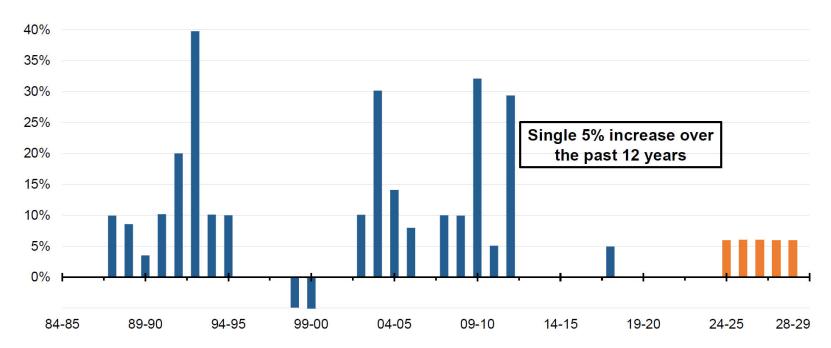
**Affordability:** Measured by total cost of attendance & student need; considers factors such as income, cost of living, enrollment status & academic program

**Educational Quality:** Rely on revenue to deliver a high-quality education & robust student support services

**Financial Sustainability:** Sufficient state appropriation & tuition revenue to meet our mission & university operations

#### **Tuition Increase Profile Since 84-85**

#### CSU The California State University





#### 24-25 Expenditure Plan (millions)

Student Access & Success	Base	Increase	
Financial Aid: State University Grant	\$ 701	\$ 58	27% of increase
Student Access & Enrollment		55	
Graduation Initiative	380	30	
Student Basic Needs & Mental Health	95	7	
Institutional Support			19% of increase
Title IX and DHR Programs	\$ 20	\$ 16	
State & Federal NAGPRA Compliance		4	HI H
Required Operational Costs	400	63	
Debt Service on Facilities & Infrastructure	440	25	
CSU Workforce Investments			54% of increase
Faculty & Staff Compensation Pool	\$ 5,374	\$ 221	3-8-
Health Premiums	699	78	
Total Ongoing Expenditures	\$ 8,109	\$ 557	



#### 24-25 Revenue Plan (millions)

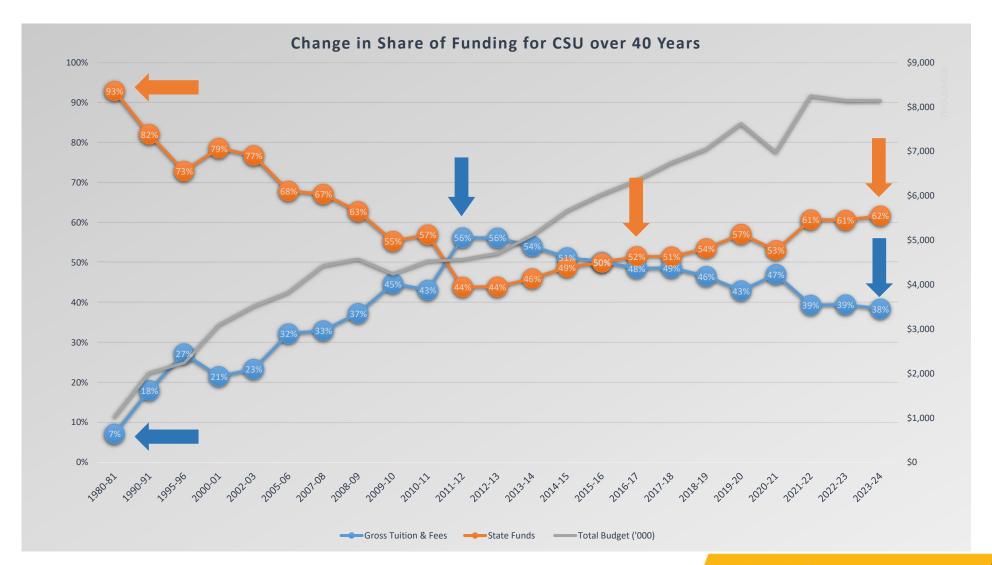
Revenue Sources	Base	Increase	
Tuition: Increase	\$ 2,448	\$ 148	7
Tuition: Access & Enrollment		24	740/ of increase
Campus-based Mandatory Fees	672		→ 74% of increase
General Fund: Compact Commitment	4,989	240	J
General Fund: Additional Request		\$ 145	26% of increase
Total Ongoing Revenue Increase	\$ 8,109	\$ 557	



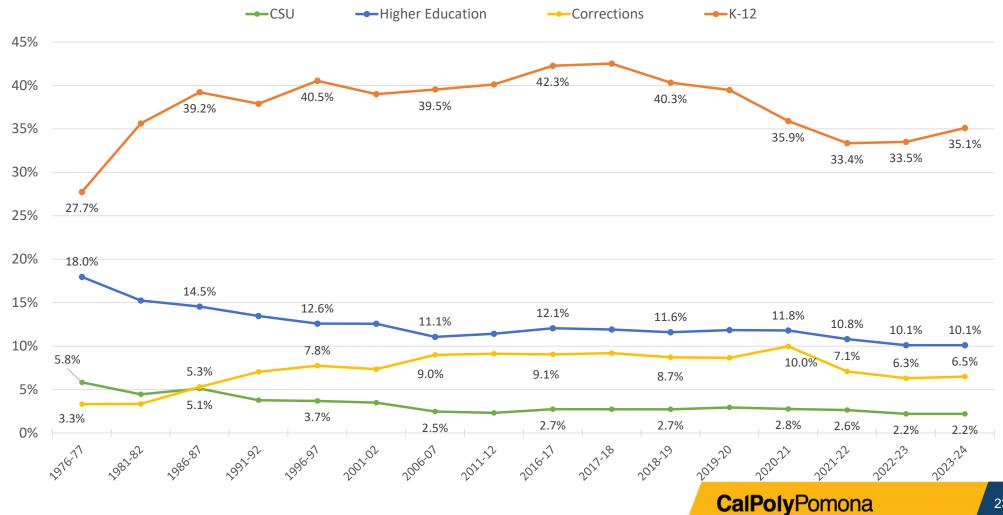
# Revenue is Not Enough: Bending the Cost Curve

- Narrowing the funding gap
- Potential opportunities for collaborative academic models
- Initiate new review of new multi-university collaborations
- Assess more opportunities to leverage 23 university system

Note: The Sustainable Financial Model Workgroup identified a \$1.5 billion structural deficit (funding gap).



#### Allocations as % of Total State General Fund



# Questions?